

Grey County 2023 Planning Update

BWDSB Annual Community Planning and Partnership Meeting

Kim Wingrove, CAO Tara Cockerill, Children's Services Manager Grey County April 25, 2023



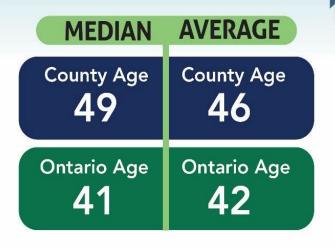
Grey County Economic SNAPSHOT



Population Profile

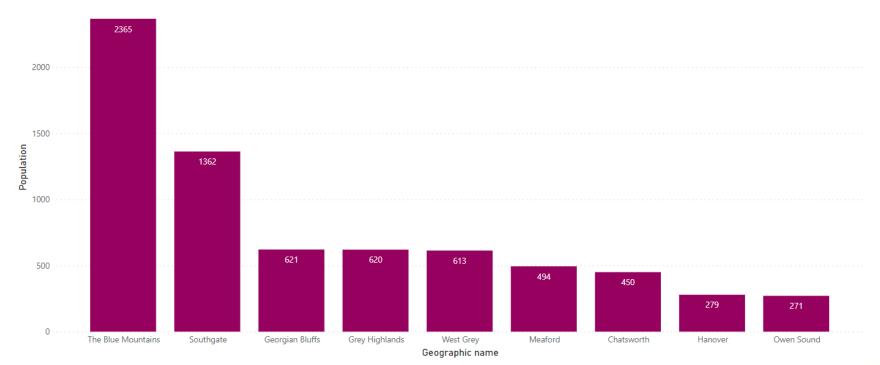
2

Grey



Growth is Happening Across the County

Grey County Population Change, 2016-2021

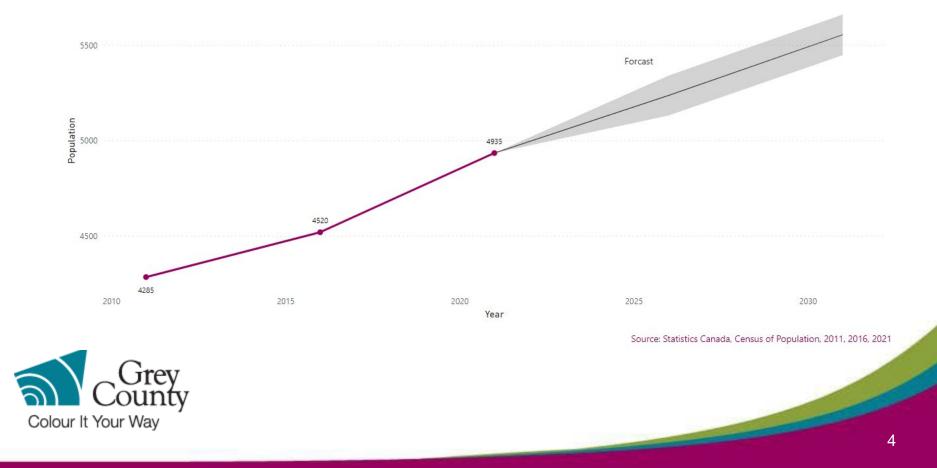


Source: Statistics Canada, Census of Population, 2021



Steady Increase in 0-4 Age Group Forecast to Continue

Grey County 0-4 Age Cohort Forcast Based on 2011 - 2021 Census



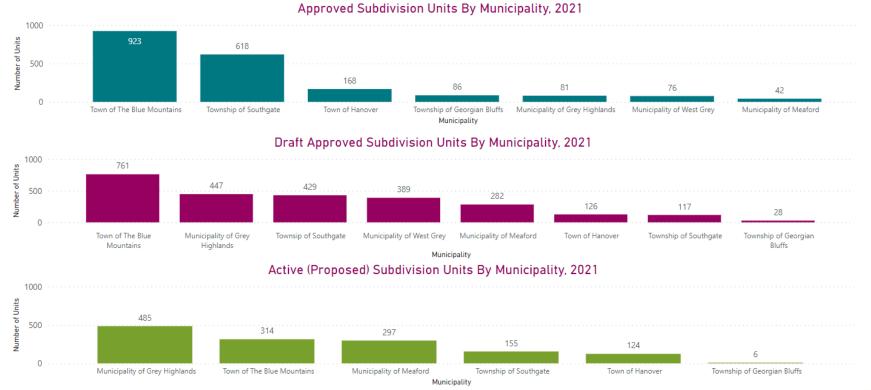


Housing Affordability





Subdivision Applications in Process



Source: Grey County Internal Planning Data, 2021





Top 5 Sectors by Industry**





Health Care & Social Assistance (7, 155)

Manufacturing (6, 409)



Retail Trade (6, 306)



Construction (4, 986)

Agriculture, Forestry, Fishing & Hunting (3, 549)

Top 5 Sectors by Occupation**

** By labour force employment.





Economic Development Trends

Challenges

Opportunities

Labour Shortage Housing Supply/Price Child Care Shortage Emerging Sectors Skills Training Opportunities Improved fibre access

Grey County is bursting with entrepreneurial spirit. There are over 10,000 businesses in Grey County, 70% are home based and sole proprietors.

Students can explore entrepreneurship through Summer Company, Student Makers Market and more with the Business Enterprise Centre. Training, mentorship and grants are available!



Thank You



kim.wingrove@grey.ca, CAO

Tara.Cockerill@grey.ca, Children's Services Manager



